





User Guide:

How to apply for Department of Telecommunications (DoT) approval (Complete Process through NSWS Portal)



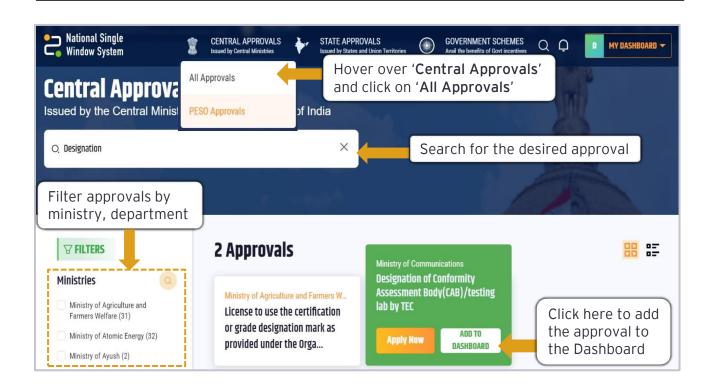
Table of Contents

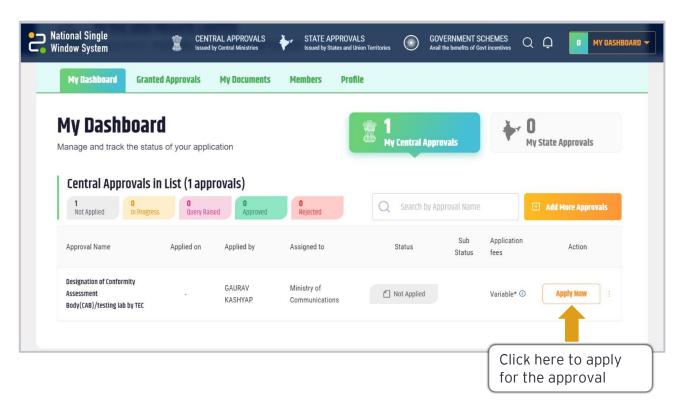
#	How to Apply for DoT Approval	Reference slide
1	How to identify and apply for the approval	
1.1	How to view, apply approvals from 'All Approvals' page	<u>1</u>
1.2	How to fill the application form	<u>2</u>
1.3	How to review, pay & submit the application	<u>3</u>
1.4	How to track application from the Dashboard	<u>4</u>
2	Technical Requirements and Contact Us	





How to view, apply approvals from 'All Approvals' page

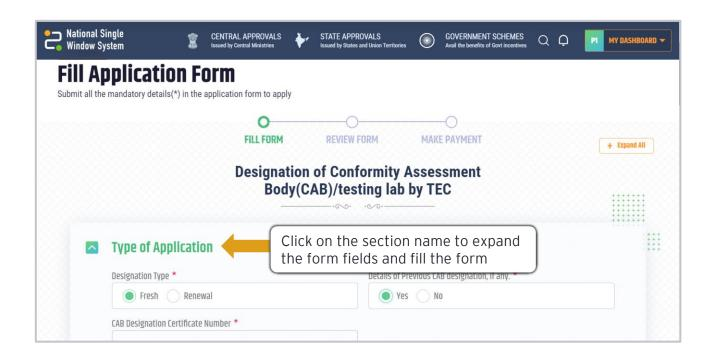


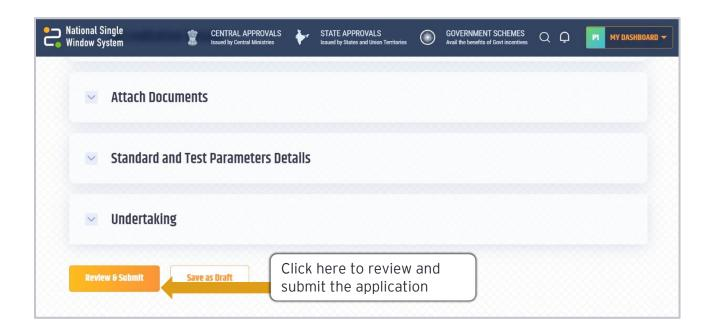






How to fill the application form

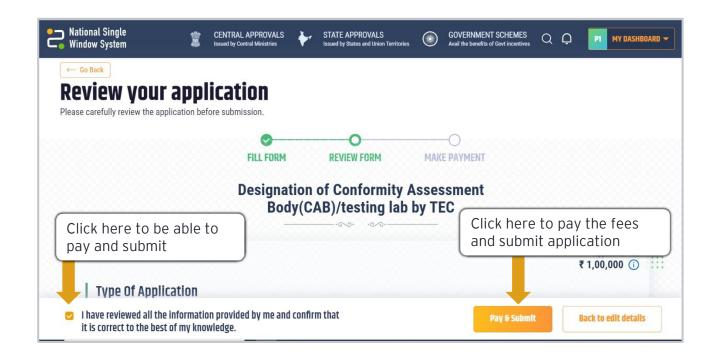


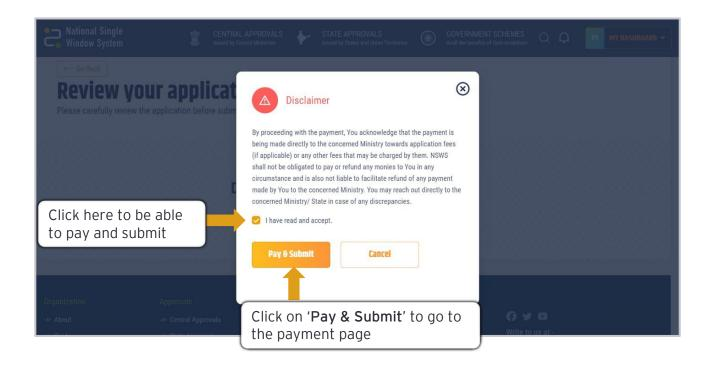






How to review, pay & submit the application

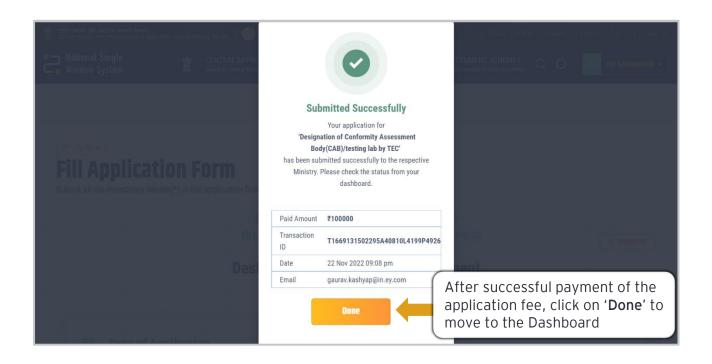


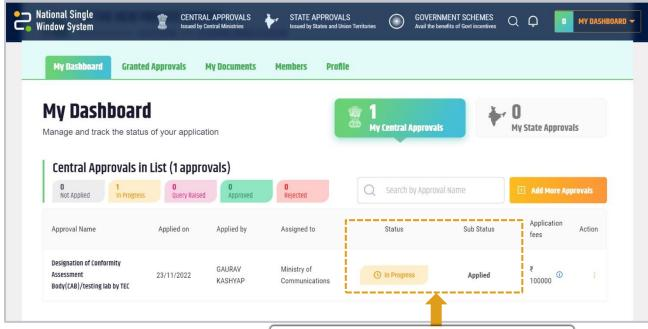






How to view status from the Dashboard





Status of the application is updated here









What are the technical Requirements for NSWS

System Requirements for National Single Window Portal

- Windows OS (XP or higher)
- MAC OS (X 10.9 or higher with latest updates)
- View/ Download Pdf: Download the pdf reader to view and download the pdf files from the link: https://get.adobe.com/reader/)
- Platform requires a minimum screen size of 976px wide, but using 1024px or higher is recommended
- Digital Signature Certificate (DSC): Latest version of emBridge software need to be installed in the system which acts a connecting link/driver between the NSWS and DSC

Web browsers best suited for National Single Window System

- Google Chrome
- Mozilla Firefox
- Apple Safari

Have any further questions?

Please submit your queries and feedback on:

https://www.nsws.gov.in/contact-us

Email: contactus-nsws@investindia.org.in

Ph: 1800 102 5841

(Monday - Saturday, 9am - 6pm)

Last Updated on 03 March 2023

